

# INTERNATIONAL JOURNAL OF RESEARCH IN SCIENCE & TECHNOLOGY

e-ISSN:2249-0604; p-ISSN: 2454-180X

### Smart Farming Management System Using IOT

\*Garigipati Vijay Kumar, \*\*Pallikonda Jashuva

\*Asst Professor, Dept of ECE, Tenali, India

\*\*Dept of ECE, Vijaywada, India

Paper Received: 28<sup>th</sup> February, 2021; Paper Accepted: 25<sup>th</sup> March, 2021; Paper Published: 28<sup>th</sup> March, 2021

DOI: http://doi.org/10.37648/ijrst.v11i01.002

#### How to cite the article:

Garigipati Vijay Kumar, Pallikonda Jashuva, Smart Farming Management System Using IOT, IJRST, January-March 2021, Vol 11, Issue1, 9-18, DOI: http://doi.org/10.37648/ijrst.v11i01.002



#### ABSTRACT

Smart agriculture farming system is a new idea of farming in agriculture, because which uses IoT technology to monitor the crop 24/7 and sends the information to the cloud. This emerging system increases the quality and quantity of agricultural products. IoT technology provides the information about farming fields and then takes action depending on the farmer input. In this paper, we can design an IoT based advanced solution for monitoring the soil conditions and atmosphere for efficient crop growth is presented. The developed system is capable of monitoring temperature, humidity, soil moisture type using NodeMCU and different sensors connected to the microcontroller. Also, a notification is shown in farmer's phone using Wi-Fi about environmental condition and water levels of the crop field

Keywords: NodeMCU, Remote accessing, Internet of Things.

### **INTRODUCTION**

Agriculture farming is the primary occupation of the most of the people and is the main back-bone of Indian economic system. Agriculture farming provides employment opportunities to most of the people on a large scale in underdeveloped and developing countries in addition to providing food. It is the process of producing different food, fiber and many other desired products by the cultivation and rising of domestic animals. Agriculture is the primary source of livelihood for about more than 58% of India's population. Agriculture in many parts of worlds is performed with traditional ways. The reality is that many farmers still have no proper knowledge of making the process more erratic. A bigger

portion of agriculture and farming activities depends on the predictions, which most the time fails. Due to this, farmers have to go through heavy losses and most of the time they end up making bad mistakes with their life. However, a lot of people know the advantages of legitimate soil moisture and its quality, irrigation, and air quality for growth of various crops, and these are the parameters that are just unavoidable.

Therefore, the researchers come up with a new technique of smart farming and crop screening with IoT. Scientists believe that the concept will be a milestone in the agricultural business due to remote monitoring and reliability. The idea is to try and digitalize agricultural and farming activities so that the farmers can look for the

needs of crops and can make the predictions of growth precisely. The technology will certainly increase the business to gain new heights and to become more profitable. The implementation of the project is heavily based on the farmers' awareness, which can be easily built. Thanks to the numerous benefits of agriculture. The smart technological advancements began to increase the efficiency of production remarkably thus, making it a reliable system. The knowledge of properties of soil determines the water supply to be driven in a smart way. The practice of agriculture in a smart way helps to acquire knowledge of soil and temperature conditions. Developing the smart agriculture using IoT based systems not only increases the production but also avoids wastage of water [2].

The soil moisture sensor, humidity and temperature sensor continuously monitors the soil and environmental conditions, sends the live data to mobile via cloud service. While raining, the moisture content may increase several times. A rain-drop detecting sensor intimates the controller if there is rainfall, making the water supply to reduce or stop depending upon the moisture content at the moment. The crop requirements such as amount of humidity, temperature and moisture content are to be studied and can be installed again in the controller to meet its circumstances. In this paper, the system uses few sensors which gives the amount of moisture in the soil, the humidity and temperature of the region, and a rain detecting sensor which and can be used in deciding whether the crop is suitable for growing. All these sensors along with NodeMCU are connected to the internet and a smart phone.

### PROPOSED SMART FARMING SYSTEM

The system proposed uses a microcontroller (NodeMCU) which has a Wi-Fi module (ESP8266) over it. Smartphone with blynk is used as user interface. Soil moisture sensor, humidity and temperature sensor (DHT11) and rain detection sensors along with submersible motor used. This DC motor is connected to a water pump which pumps water to the crops when the DC motor is ON. The soil moisture sensor senses the moisture level in the soil [3]. Depending on the level of moisture, NodeMCU decides whether to water the crop or not [4]. By using appropriate functions and conditional statements in the code written for the NodeMCU functioning, the watering of the crop starts by NodeMCU making DC motor ON when the moisture content is below a threshold value and is made OFF when there is enough moisture content in the soil. The humidity and temperature sensor gives the humidity and

temperature values of the atmosphere which determine whether the crop is suitable for growth [5]. Some crops grow only in particular weather conditions and some give better yield only for a particular temperature range. The raindrop sensor measures the intensity of rain. If there is enough rainfall to provide soil with required water, the crops are not watered. Even after raining, if the crops are not having sufficient water then water is pumped again by making DC motor ON. Data reaches the blynk cloud from NodeMCU through Wi-Fi from Wi-Fi module present on NodeMCU [6]. The data

then goes to blynk app in smart phone where the user can see the humidity, temperature, soil moisture levels and get the notifications if there is rainfall and if the DC motor is ON. From this app, the farmer can control the DC motor through various buttons and switches. When the NodeMCU gets the command from the app then the appropriate analysis is done and the DC motor is controlled. The data again travels through Wi-Fi again in the same path. The flow of the Smart farming system is as shown figure. in the

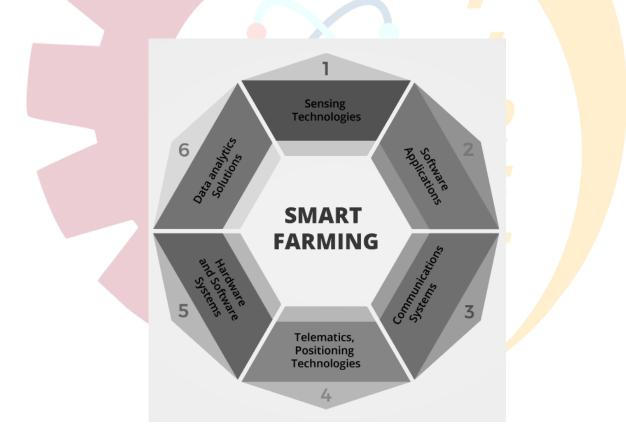


Figure 1. Smart Farming Steps

#### IMPLEMENTATION OF SMART FARMING SYSTEM

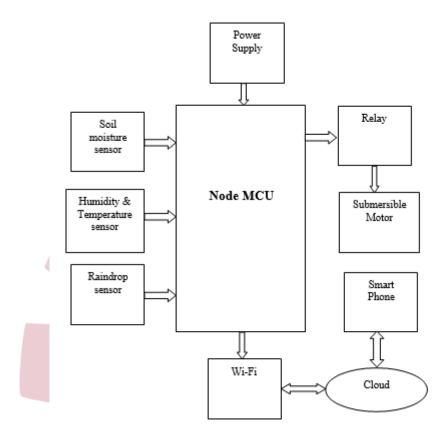


Figure 2. block diagram of proposed Smart Farming system

### A. Humidity and temperature sensor (DHT11)

Humidity and temperature sensor (DHT11) shown in Figure, consists of a thermistor, humidity sensing component and an IC. Thermistor calculates the temperature of its surrounding medium from its capability of varying its resistance due to temperature. A moisture holding substrate is placed between two electrodes in humidity

The sensing component. variation in humidity produces a variation in resistance The variation between electrodes. in resistance is measured and processed by the IC which gives the humidity value to the NodeMCU. This sensor operates at a voltage range of 3.3V to 5V. The range of temperature is 0 - 50°C, range of humidity is 20 - 90% RH.



Figure 3. Humidity and temperature sensor.

#### B. Soil Moisture Sensor

The Soil Moisture Sensor in Figure, it will calculate the average of dielectric permittivity along the length of the sensor. Here, dielectric permittivity is function of water. The temperature range for the working of this sensor is 10 - 30°C and voltage applied is 5V.




Figure 4. Soil moisture sensor

#### C. raindrop sensor

In raindrop sensor shown in Figure as raindrops fall on the nickel lines the drop connects these lines in parallel which reduces the resistance and hence the voltage drop across the lines is also reduced. This happens because water is a good conductor of electricity. So when the voltage drop is less than a certain value it indicates that it's raining. The module has a rain board, a control board, power indicator LED, and an adjustable sensitivity through a potentiometer. Its operating voltage is 5V. The range of resistance is from 100KOhm to 2MOhm.



Figure 5. Raindrop Sensor

#### D. Submersible Motor

Motor in Figure converts DC electrical power into mechanical power. It works on the principle of Lorentz Law. The Submersible motor can move in both clockwise and anticlockwise directions depending on the sign of voltage applied between its terminals. The DC motor operates at a range of 3 to 9V and runs at a speed of 3000RPM.



Figure 6. Submersible motor

#### E. Microcontroller

NodeMCU is an open source IoT platform which includes firmware that runs on ESP8266 Wi-Fi module. Programming is done in Arduino IDE using C/C++ language or Lua script. NodeMCU has 16 GPIO pins which can be used to control other peripheral devices like sensors, LEDs, switches etc. These pins can also be used as PWM pins. It has two UART interfaces and uses XTOS operating system [7]. It can store 4M Bytes of data. The operating voltage of NodeMCU is 5V. It uses L106 32-bit processor, and the processor's speed is 80-160MHz.

Blynk is an open-source platform designed for IoT which can control hardware remotely, can display sensor data, can store data, visualize it. The components of this platform are a server which can be ran privately or use the common one, an app and libraries. Every time some information is given from the blynk app, the information travels to the blynk Cloud, from there it automatically find its way to the hardware. The connection between the cloud and the app can be through Wi-Fi, Bluetooth, GSM, Ethernet etc. The state of hardware pins can be manipulated by the commands given in the blynk app through various kinds of widgets present. Authentication token is generated after every project is created and it is a unique identifier which connects the hardware and the phone.



Figure 7. NodeMCU

The data from Humidity and temperature sensor, raindrop sensor is sent to the digital pins of the NodeMCU. The data from Soil moisture sensor is sent to the analog pin of the NodeMCU. DC motor is connected to the NodeMCU via robot which connected to two digital pins of is NodeMCU. Serial monitor displays the data given by sensors if serial functions are written in the code and if serial

communication between the NodeMCU and the device exists.

Name of the Wi-Fi network and password are written along with the Authentication token in the code to connect the hardware to blynk app. When the code is dumped into the hardware, from then the status of the crops and soil along with the DC motor status is seen on phone when connected to Wi-Fi. The notifications received and the values of humidity, temperature and soil moisture in blynk for the Smart Farming system are as shown in the below figures.

### **EXPERIMENTAL RESULTS**




Figure 8. Hardware Kit of the Smart Farming

IJRS1

16

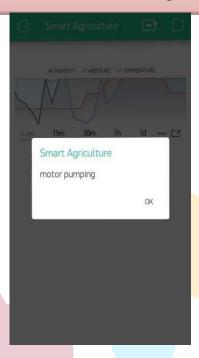


Figure 9. Notification in blynk when the DC motor is pumping water to the crops at the farm

Live	A HAMOTY A ROSTORE A TERESATURE
	OK

Figure 10. Notification in blynk when there is rainfall at farm.

### CONCLUSION

In this paper, we can proposed a technology IoT is used to read and analyze the temperature, humidity values, soil moisture level and the rain condition and DC motor is controlled using NodeMCU module. All these values are sent to the mobile phone using Wi-Fi technology. Due to the usage of this system, adequate water is pumped and rain is also utilized efficiently. This system is very much helpful to farmers as they need to regularly pump water and

check the status of each crop. From anywhere in the world, farmers can know the values of humidity, temperature and soil moisture and if the DC motor is ON through the blynk app present in their phones.

#### REFERENCE

- Pradayumna Gokuale, Omkar Bharth, Sagar babu ,"Introduction to IoT and Devices", International Advanced Research Journal in Engineering Science and Technology (IJEST), Vol. 3, Issue 7, April 2017.
- [2] Drian Thomos, "The advanced technology in Internet Evolution: The IoT and its applications", Research journal in Technology of IoT.
- [3] P.John, P.Raj kumar "design and implementation new trends in agriculture" International Research of science and technology, Vol. 7, Issue 3, January 2016.
- [4] Muthunoori Suresh, K.kiran rathod," Smart Agriculture using IoT Technology", International Journal of science and Technology, ISSN: 972-1011, Volume-9 Issue-4, March 2018.
- [5] Nikesh Gondchawar, Prof. Dr. R. S. Kawitkar, "IOT based smart agriculture", International Journal of Advanced Research in Computer and Communication Engineering, Vol. 5, Issue 6, June 2016.
- [6] Anand Nayyar, Er. Vikram Puri," Smart Farming: IoT Based Smart Sensors Agriculture Stick for Live Temperature and Moisture Monitoring using Arduino, Cloud Computing & Solar Technology", November 2017.
- [7] Sweksha Goyal, Unnathi Mundra, Prof.
  Sahana Shetty," SMART AGRICULTURE
  USING IOT", International Journal of Computer

Science and Mobile Computing, Vol.8 Issue.5, pg. 143-148, May 2019.

- [8] K.Jagan mohan rao, P.suvarna Raju "New trends in agriculture farming", International journal of science and technology, ISSN:4545-4556, Volume-3, Issue-7,2015.
- [9] A.Anusha, A.Guptha, G.Sivanageswar Rao, Ravi Kumar Tenali, "A Model for Smart Agriculture Using IOT", International Journal of Innovative Technology and Exploring Engineering (IJITEE),ISSN:2278-3075, Volume-8 Issue-6, April 2019.
- [10] J.Kiran Raj sekhar, P.Rajesh , "Advanced technology in agriculture farming", research in International journal, Volume 1, Issue 10,page no.151-156, March 2015.
- [11] Akira Suyama and Ushio Inoue, "Novel Concept for a Long Lifetime Wireless Geo-fencing System with an Integrated Sub-10 μA Wake-Up Receiver", ICIS, pp. 26-29, June 2016.
- [12] Nik Hisham, Ahmad Rizan, Ibrahim and Ahmad Nizar, "IR 4.0 Using IoT and LORAWAN to Accelerate Lentinula Edodes Growth", ICSSA2018, 2018.
- [13] L. Mainetti, L. Patrono, A. Secco and I. Sergi,
  "An IoT-aware AAL system for elderly people",
  2016 Int. Multidiscip. Conf. Comput. Energy Sci. Split. 2016, 2016.
- [14] F. J. Ferrández-Pastor, J. M. García-Chamizo, M. Nieto-Hidalgo and J. Mora-Martínez, "Precision Agriculture Design Method Using a Distributed Computing Architecture on Internet of Things Context", Sensors, vol. 18, no. 6, pp. 1731, 2018.
- [15] Duan Yan-e, Design of Intelligent Agriculture Management Information System Based on IoT Fourth International Conference on Intelligent Computation Technology and Automation, vol. 1, pp. 1045-1049, 2011.